



MUST BE ENACTED BY CITY-COUNTY COUNCIL VIA ORDINANCE

- Assessment on all taxable real property
- Council dictates district boundaries and rates
- Downtown Indy, Inc. administers funds, does not dictate projects
- 10-year term (renewable by Indiana General Assembly and City-County Council)
- Annual budget and report of activities submitted to City-County Council

GOVERNED BY BOARD OF EIGHT APPOINTEES

- 4 State (2 Governor, 1 Speaker of the House, 1 Senate Pro-Temp.)
- 4 Local (2 Mayor, 2 City-County Council)
- Majority must be property owners within the district





ECONOMIC ENHANCEMENT DISTRICT

Permitted uses of EED funds:



Security (including public safety technology)



Safety ambassadors



Cleaning, litter, and graffiti removal; power



washing



Outreach to homeless



Operations for a low barrier shelter for homeless

Note: These uses directly align with priorities outlined in Indy Chamber board survey on Downtown needs.



Landscaping & beautification



Public events



Business attraction & development

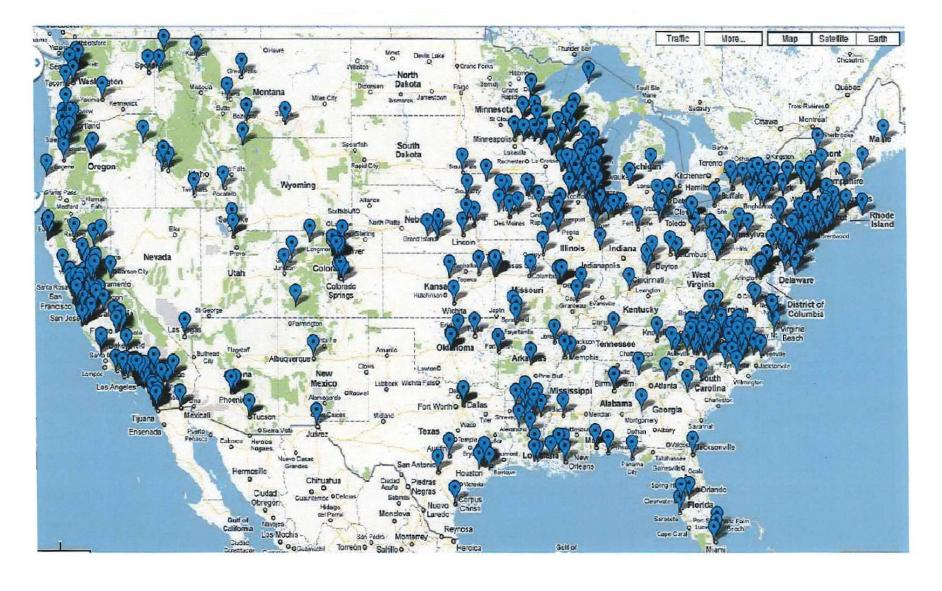


Planning for improvement activities





DISTRICTSNATIONWIDE







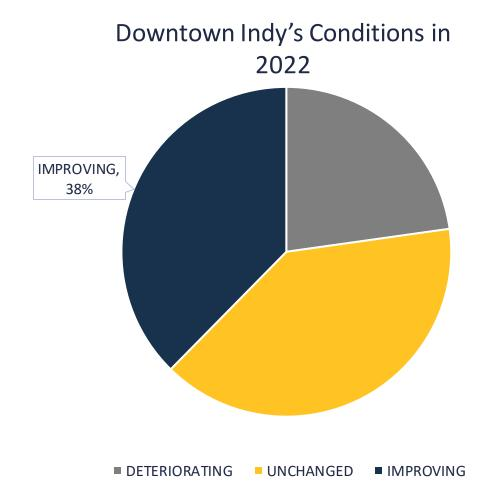
STANDOUT PEER DISTRICTS

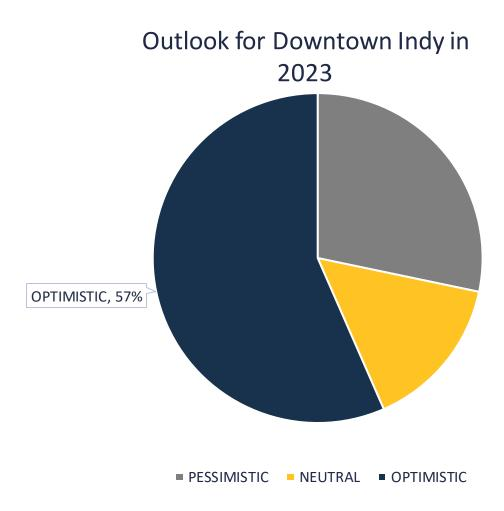
CITY	CREATED	ASSESSMENT	AREA (sq. miles)
DENVER	1992	\$6,707,000	1.2
CHARLOTTE	1973	\$5,765,000	2.9
NASHVILLE	1999	\$4,329,000	0.66
COLUMBUS	2001	\$1,829,917	0.4
AUSTIN	1993	\$10,500,000	1.0
CINCINNATI	1997	\$3,200,000	0.7
WASHINGTON DC	1997	\$10,000,000	1.0





BUSINESS COMMUNITY PERCEPTION

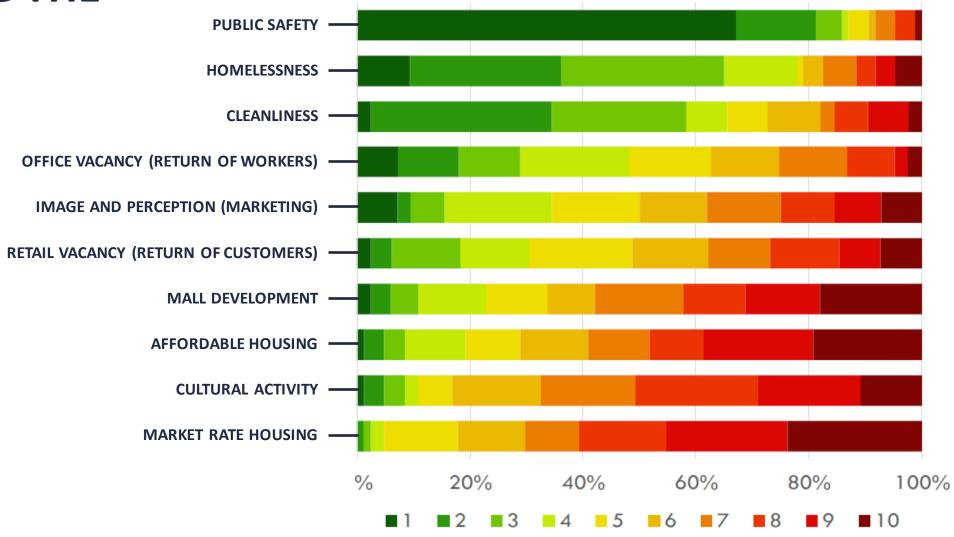








PRIORITIZING THE CHALLENGES







STAKEHOLDERS ENGAGED TO DATE

EVENTS:

- Indy Chamber Pastries & Politics (80 attendees)
- Indy Chamber Policy Summit (180 attendees)
- Indy Chamber Top Investor (100 attendees)

GROUPS:

- Building Owners & Managers Association (BOMA) Policy Committee (briefed board Sept. 14)
- Downtown Indy, Inc. Board
- Greater Indianapolis Progress Committee Executive Committee (briefed board Sept. 13)
- Indy Chamber Board
- Indy Chamber Local Government & Fiscal Policy Council
- National Association for Industrial and Office Parks Policy Committee
- Stop & Help Coalition



STAKEHOLDERS ENGAGED TO DATE (CONT.)

INDIVIDUAL ORGANIZATIONS:

- AES Indiana
- Amundsen Davis
- Anthem/Elevance
- AT&T
- BMO Bank, N.A.
- BOMA
- Borshoff
- Bose
- Browning Day
- Capital Improvement Board (CIB)
- CHIP
- Christ Church Cathedral
- CICP
- · Citimark Management Co., Inc.
- City-County Council
- Cummins
- Deloitte
- Denison
- Dentons
- Elements Financial
- Eli Lilly
- Faegre Drinker
- Fifth Third Bank

- Flaherty & Collins
- FORVIS
- Frost Brown Todd
- General Hotels Corp
- Gershman Partners
- Glick Companies
- Greater Indianapolis Progress Committee
- Gregory & Appel Insurance
- Hathaway Strategies
- Hirons
- Huntington Bank
- IBJ
- Indiana Realtors Association
- Indiana Sports Corp
- IU Health
- IUPUI
- Indiana University Indianapolis Council of Deans
- JP Morgan Chase
- KeyBank
- Keystone Group
- Kite Realty
- Kittle

- KPMG
- Krieg DeVault
- KSM
- Lumina Foundation
- Mass Ave. Cultural District
- MHS Indiana
- NAIOP Indiana
- National Bank of Indianapolis
- NCAA
- netlogx
- Old National Bank
- OneAmerica
- Pacers Sports & Entertainment
- PNC
- Quality Connections
- Ratio
- Richard M. Fairbanks Foundation
- Rolls Royce
- White Lodging
- Salesforce
- Schmidt Associates
- Shiel Sexton

- Sondhi Solutions
- Square Deals Investment
- Stock Yards Bank and Trust
- Strada Education Foundation
- Studio Science
- Taft
- TWG
- Urban Land Institute (ULI)
- Visit Indy



CURRENT AMERICAN RESCUE PLAN ACT (ARPA)-FUNDED SERVICES

18-MONTH DEMONSTRATION PROGRAM:

\$734,997

Homelessness Outreach \$686,130

Cleaning Services \$1,963,148

Administrative Costs \$321,000

Total Budgeted Cost \$3,705,257





HOUSING HUB/ LOW BARRIER SHELTER

Capital Construction:

State of Indiana \$20M

City of Indianapolis \$12M

- 1. Ensures access to services and housing by:
 - Lowering barriers to entry and staying open 24/7
 - Eliminating sobriety and income requirements and other policies that make it difficult to enter shelter
- Connect individuals to services such as:
 - Medical Clinic
 - BMV / Personal Documentation
 - Benefits Enrollment (local, state, federal)
 - Meals
 - Phone Charging
 - Internet Access
 - Employment Services
- 3. Prioritize diversion services to find safe and appropriate housing alternatives to entering shelter (Permanent Supportive Housing, Rapid Placement Master Leased Units)
- 4. Measure data on percentage of exits to housing, average length of stay in shelter, and returns to homelessness to evaluate the effectiveness of and improve outcomes.





PROPOSED EED BUDGET

\$5,384,177

ANNUAL COST:

Public Safety	\$1,003,887	Increase safety tech, B-Link grants, off-duty patrols, Safety Ambassadors
Homelessness Outreach	\$559,251	Increase pay for Housing Navigator, hours for IMPD Homeless Unit
Cleaning Services	\$1,967,932	One additional supervisor, 12 additional cleaning ambassadors for daily cleaning
Administrative Costs	\$353,107	daily cicarring
Housing Hub Ops Support	\$1,500,000	



Total Budgeted Cost



ESTABLISHMENT OF LBS & EED

Housing Hub / Low Barrier Shelter

- The City of Indianapolis to secure \$20M from Indiana Housing and Community Development Administration Low Barrier Shelter grant program as capital for construction (estimated at \$30M total need). Additional capital would be sourced from City and philanthropic partners.
- City of Indianapolis and partners will articulate a clear plan for the Housing Hub business model, including low barrier emergency beds, units for short-term housing, and partnerships for wrap around services.
- The STOP & HELP coalition will assist with philanthropic/strategic needs for establishing the Housing Hub, as well as interim capacity for temporary housing placement.

Economic Enhancement District

• Indy Chamber & Downtown Indy will lead advocacy efforts to urge Indianapolis City-County Council to establish the EED with support from policy council and board leadership Nov./Dec. 2023.





Feasibility Study

- Conduct a financial feasibility analysis of an EED within the Mile Square
- Offer potential supplemental assessment fee structures
- Outline options for district boundaries
- Include insights on peer markets and best practices

Policy Analytics, LLC



 Lead researcher on Indy Chamber efforts: IPS, Inclusive Incentives, and road funding study

Note: Indy Chamber, Downtown Indy, and partners would use this study as the basis of what to advocate to City-County Council to define in ordinance.





